



Grips for T210-A Ref. 0018658

Packing list

The following items should be included:

Grips for T210-A 4 units

Slide-on tabs 2 units Manual 1 unit Ref. 0018667








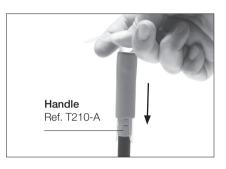
Changing grips

 Insert the slideon tabs into the new grip.






2. Push the grip with the tabs onto the handle.



3. To remove the tabs, hold the grip and pull them out. Use a pliers if necessary.



Specifications

- Weight: 5 g (0.01 lb)
- Grip dimensions: 50 x 12 mm (1.97 x 0.47)

Complies with CE standards. ESD protected housing "skin effect".



Warranty

JBC's 2 year warranty covers this equipment against all manufacturing defects, including the replacement of defective parts and labour. Warranty does not cover product wear or misuse. In order for the warranty to be valid, equipment must be returned, postage paid, to the dealer where it was purchased.



This product should not be thrown in the garbage. In accordance with the European directive 2002/96/ EC, electronic equipment at the end of their life must be collected and returned to an authorized recycling facility.



Manual in other languages available on our website

www.jbctools.com